Baumer



Quick Start Guide Housing Base Set A VCXG.I r IP65/67 HA

Download latest camera software: www.baumer.com/vision/software

Download latest technical documentation: www.baumer.com/cameras/docs

Conformity / Environmental Requirements

The products complies with the recommen-

dation of the European Union concerning

Conformity

RoHS Rules

RoHS

Environmental Requirements

Environmental Requirements Operating temperature -40 °C (-40 °F) ... 70 °C (158 °F) Humidity 10 % ... 90 % Non-condensing

Ambient temperature above 50 °C (122 °F) requires heat dissipation measures.

Housing Base Set A VCXG.I r IP65/67 HA

- Hard anodized cylindric housing corpus for VCXG.I cameras for modular housing to meet Parma and Food & Beverage applications requirements
- Compact size
- Robust construction
- Vibration-proof mounting
- IP 65/67 rating
- Excellent heat dissipation

Caution A

The suitability of the product for the users application with its specific conditions of practice has to be tested and guaranteed by the user

For special applications, please contact us in writing. We reserve the right to make technical changes.

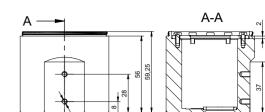
Notice

Further technical details are available in the respective data sheet.

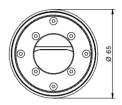
Safety Precautions

A Caution

- Inappropriate handling of the enclosure or any parts thereof may lead to a leaky enclosure and may cause damage to the enclosed camera. Baumer can take no liability for damages caused by improper handling.
- The products have been designed for a typical machine vision application where the camera set-up is done once in order to build an application. Frequent disassembly of the enclosure requires all seals and gaskets to be renewed.
- Baumer uses the best possible sealing materials for typical applications. Protection However every application is different - please check if our sealing material is durable under the use intended.
 - Do not assemble the enclosure if any parts are damaged this counts especially for the seals and sealing flanges of the enclosure!
 - The enclosure front / rear lid is properly tightened when the seals are flush with the enclosure. Do not over-tighten the lids in a way that the seal protude over the enclosure walls.



61

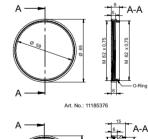


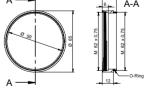
Α

<u>2 - M4/ 6</u>

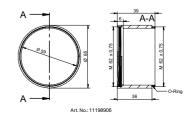
Tube Moduls (M62)

Dimensions









Further Information

For further information on our products visit www.baumer.com For technical issues, please contact our technical support: support.cameras@baumer.com · Phone +49 (0)3528 4386-0 · Fax +49 (0)3528 4386-86 © Baumer Optronic GmbH · Badstrasse 30 · DE-01454 Radeberg, Germany

Technical data has been fully checked, but accuracy of printed matter not guaranteed.

A himself.

